



Date Customer code Customer			Delivery Ad	dress	
Contact person Reference			Invoice Add	ress	
☐ Quote ☐ Invoice addres ☐ The chair will b	•				
Basic price:	3.900,- € €	excl. VAT			
Seat width D90025 D90030 D90035	☐ 250 mm ☐ 300 mm ☐ 350 mm	-	☐ Seat widtl Reduces side. The	eduction pads D90054 or reduction pads the seat width with up to pads can be adjusted in c ess in width.	-
Seat depth	n n		Capacity	Max. 75 kg	
	by SW 350 mm with	n) SD extension – D91502) SD extension – D91503)	Seat Height	440 mm by 16" wheels 470 mm by 22" wheels	





HEAD SUPPORTS & ACCESSORIES



[A]	[B]	[C]	[D]	[E]	[F]	
Item nr.	Description					Price in €
D86133			h side supports mm vertical bar			432,-
D23973		[A] Head support A mini with side supports 150 mm horizontal bar, 200 mm vertical bar			431,-	
D20574		Head support B, small, oval 242, 50 mm horizontal bar, 350 mm vertical bar			242,-	
D21064	Head support	adjustment tu	ıbe (horizontal) +	50mm, length 200m	m	95,-
D21027	Head support	adjustment tu	ıbe (horizontal) +	100mm, length 250r	nm	95,-
D21065	Head support	adjustment tu	ıbe (horizontal) +	150mm, length 300r	nm	95,-
D21028	Head support	adjustment tu	ıbe (horizontal) +	230mm, length 380r	nm	105,-
D21054	Head support	adjustment tu	ube (vertical) 500	mm		95,-
D23012	Easy Care cove	er for head su	pport type A or B	- removable		95,-
D45365	250 mm horiz 350 mm vertic User forehead 36 User ½ circumfer Inside distance al	ontal bar for N cal bar 60-460 mm ence behind ears ong top support	230 mm, along midd	eand le support 130 mm, heigh ise order an additional Ne		On request
D45366	250 mm horiz 350 mm vertic User forehead 46 User ½ circumfer Inside distance al	ontal bar for N cal bar 0-560 mm ence behind ears ong top support	300 mm, along midd	d le support 180 mm, heigh ise order an additional Ne		On request
D45373			* *	ktra lateral support.		On request
D45375	Head support length 250mm	•	ıbe (horizontal) +	100mm for Savant h	ead rest,	On request
D23015	[E] Grey head	support cushi	on, universal, wit	h Stella cover		242,-
D45368	for Savant hea	ad support		nits a lateral rotation se order an additional Ne		On request
D45376	Axion head su Savant head s	upport	•	a lateral rotation of s		On request

NORWAY: Alu Rehab AS | Bedriftsvegen 23 | N-4353 Klepp stasjon | post.klepp@Meyragroup.com | Phone +47 51 78 62 20 DENMARK: Alu Rehab ApS | Kløftehøj 8 | DK-8680 Ry | info.ry@Meyragroup.com | Phone +45 87887300





D89558	[F] Axion head support rotary interface, permits a lateral rotation of 60°, for Netti head support (not approved for car transport – if this is needed, please order an additional Netti head support)	On request
D89559	Axion head support rotary interface, permits a lateral rotation of 90°, for Netti head support (not approved for car transport – if this is needed please order an additional Netti head support)	On request

BACK UNIT












Standard	[A] Back cushion Netti Smart with ventilating 3D cover Black & red 100 mm side supports	0,-
D90350	Netti Smart with black cover	0,-
D90123	[B] Back cushion Netti S Super Stabil with good lateral support 150 mm side supports Ventilating 3D cover Black & red	654,-
Standard	[C] Adjustable velcro back	0,-
Standard	Back height 400 mm, back cushion can be adjusted up to 500 mm	0,-
D91006	[D] Back extender + 100 mm - for better support of the back cushion. SW 250 and 300 mm will be supplied with a cushion back height 400 mm. SW 350 mm will be supplied with a back cushion with back height 500 mm (120 mm side supports) and black cover.	311,-
D88810	[E] Lateral supports stabilizing the sides of the Netti S Super Stabil back cushion, height and sideways adjustable, pair	144,-
	Ride Designs Decaf Back solution (See separate order form – for SW 250 + 300 mm only as special adaptation) Article number: / Accessories:	
D21042	Lumbar support	189,-

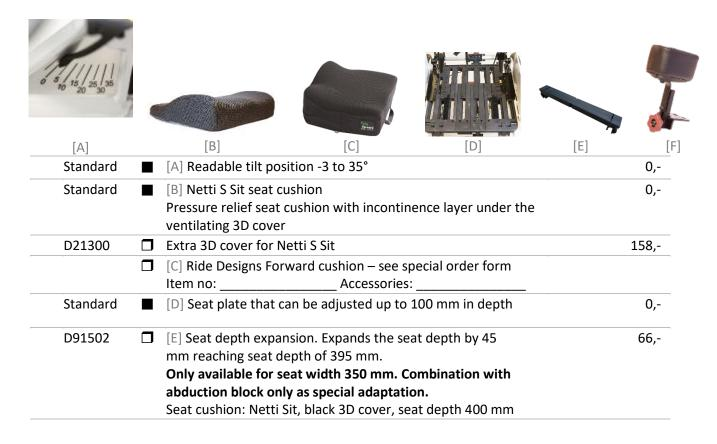




Belts for back unit



SEAT UNIT



NORWAY: Alu Rehab AS | Bedriftsvegen 23 | N-4353 Klepp stasjon | post.klepp@Meyragroup.com | Phone +47 51 78 62 20 DENMARK: Alu Rehab ApS | Kløftehøj 8 | DK-8680 Ry | info.ry@Meyragroup.com | Phone +45 87887300





D91503	☐ [E] Seat depth expansion. Expands the seat depth by 2 x 45	287,-
	mm reaching seat depth of 395 mm or 440 mm.	
	Reinforced extension pieces included.	
	Only available for seat width 350 mm. Combination with	
	abduction block only as special adaptation.	
	Seat cushion: Netti Sit, black 3D cover, seat depth 450 mm	
	[F] Abduction block (combination with seat depth	215,-
	expansion only as special adaptation)	
D88822	Mini (W: 40-60 mm, L: 100 mm, H: 50 mm)	

Belts for seat unit



ARM SUPPORTS AND ACCESSORIES FOR ARM SUPPORT



Standard	Arm support height and depth adjustable, can be adjusted up to 240 mm measured from seat plate.	0,-
	Readable horizonal scale.	
Standard	2 positioning screws allow for limiting the arm support height	0,-
Standard	Arm pads 330 x 55 mm, depth adjustable	0,-
Standard	■ Cloth protector	0,-
D21096	☐ Arm pads 385 x 58 mm	126,-
D21077	☐ Arm pads 420 x 80 mm	126,-

NORWAY: Alu Rehab AS | Bedriftsvegen 23 | N-4353 Klepp stasjon | post.klepp@Meyragroup.com | Phone +47 51 78 62 20 DENMARK: Alu Rehab ApS | Kløftehøj 8 | DK-8680 Ry | info.ry@Meyragroup.com | Phone +45 87887300





☐ Arm pads 445 x 70 mm	126,-
☐ Arm pads 525 x 80 mm	126,-
☐ Arm pads curved at the back 525 x 80 mm	168,-
☐ Soft 3D upholstery for the arm pads (330x55)	116,-
☐ Soft 3D upholstery for the arm pads for armpad D21096 (385x58 mm)	116,-
☐ Soft 3D upholstery for the arm pads for armpad D21077 (420x80 mm)	137,-
	 □ Arm pads 525 x 80 mm □ Arm pads curved at the back 525 x 80 mm □ Soft 3D upholstery for the arm pads (330x55) □ Soft 3D upholstery for the arm pads for armpad D21096 (385x58 mm) □ Soft 3D upholstery for the arm pads for armpad D21077 (420x80

LEG SUPPORTS AND ACCESSORIES









Standard	■ [A] Universal leg supports with knee angle adjustment, heel strap and firm footboard, black (can only be removed with tools).	0,-
D91011	[B] Angle adjustable leg supports with automatic length adjustment, angle adjustable foot plates, calf supports and knee upholstery, black.	426,-
D91041	Firm foot board for manual adjustable leg supports (D91011/ can only be removed with tools).	0,-
D23114	[C] Foot box upholstered for manual adjustable leg supports (universal or angle adjustable D91011, can only be removed with tools).	315,-
	[D] Bodypoint ankle huggers	
D44863	☐ S (Length: 170-200 mm)	242,-
D44864	☐ M (Length: 190-230 mm)	242,-
D44865	L (Length: 220-290 mm)	252,-

FRAME





[A] [B]

Standard

[A] Push bow long 500 mm, height, and angle adjustable 0,-





	D89350	[A] Push bow short 380 mm, height, and angle adjustable	66,-
	D88203	[B] Car fasteners	175,-
ı	Standard	Antitippers with pedal, swingable	0,-

MAIN WHEEL









Standard	[A] 22" drum break wheels, 4° camber, black tires	0,-
D90235	C] 16" drum brake wheels with centre brake	88,-
D88831	☐ [B] Mud guards for 22" wheels, pair	632,-
D22009	☐ [D] Hand and spoke protector for 22" wheels, transparent, pair	158,-
D22013	[E] Push rim cover for 22" wheels, pair	126,-

FRONT WHEELS

Standard	6" front wheels, 150 x 30 PU, black tires	0,-
D22003	Front wheels: 5" – 125 x 27 PU	95,-

TRAYS

D21050	☐ Tray reinforced	399,-
D21052	☐ Upholstery for tray	126,-

VARIOUS ACCESSORIES

D21239	05,-
--------	------





NETTI CUSTOMIZED

Netti has many years of experience in developing customized solutions. Feel free to contact us for a quote concerning your individual solution.

CUSTOM MADE – most wanted special adapted items (price on request)



	[A] Netti Nature buggy wheel for trips on uneven surfaces, on the
	beach or in the forest.
	Standard front wheels will also be supplied
$\overline{}$	[D] He ad to protect from wind unit or insurance

☐ [B] Hood to protect from wind, rain, or impressions

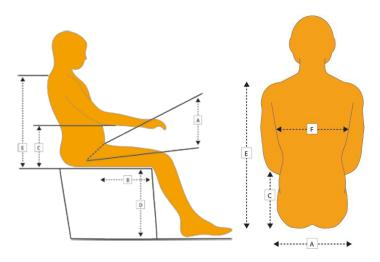




TECHNICAL DATA

Tilt (seat)	-3° to +35°	
Recline (back)	90° to 125°	
Seat height	440 mm with 16" wheels	
	470 mm with 22" wheels	
Total width of the wheelchair	With 16" = SW +155 mm	
	With 22" = SW +345 mm	
	With 22"and mudguards = SW +360 mm	
Total length	920-1060 mm with leg supports	
Total height without head support	885 mm	
Distance arm support to seat plate	Min. 120 mm / max 290 mm	
	Can be lowered to seat plate level for easy transfer	
Weight of wheelchair	SW 350 mm: 24,5 kg (without head support, leg supports and cushions)	
Frame colour	White	
Covers	Stretchable, breathable & flexible cover 3D. Back cushion in black-	
	red.	
Crash test	ISO 7176-19 (75 kg)	

Leg supports	Min. lower leg length	Max. lower leg length
Angle adjustable leg supports	290 mm	390 mm
Universal leg supports	220 mm	320 mm



Measurements

A Hip width/Seat width ______mm

B Thigh length / seat depth _____mm

C Arm rest height _____mm

D Leg length / seat height _____mm

E Backrest height _____mm

F Trunk width _____mm