



MOUNTING DESCRIPTION

Replacement of Foot plate lock kit 80693

Enable joy of life

My-Netti.com

NETTI WHEELCHAIRS

REPLACEMENT OF FOOT SUPPORT FOOTPLATE LOCK

REPLACEMENT KIT 80963

All Netti Footsupports have the same footplate lock

The function of the foot-plate lock:

Push the red lock forward.

It is released from the bolt underneath sitting on the left footplate, and you can swing the right footplate up.

The left footplate is now free to be lifted too.

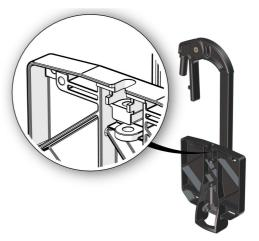


Model: Foot plate lock Language: English Version: 2015-01

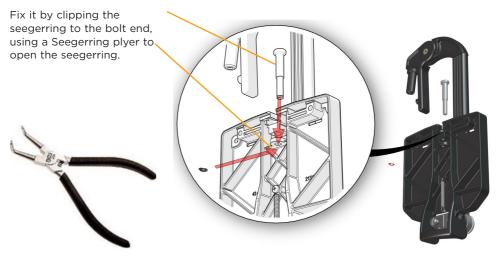
COMPONENTS DELIVERED IN REPLACEMENT KIT 80693 1. Seegering 2. Footplate lock-bolt 3. Plastic bolt 4. Spring 5. Lock unit

Start lock replacement with the left footplate.

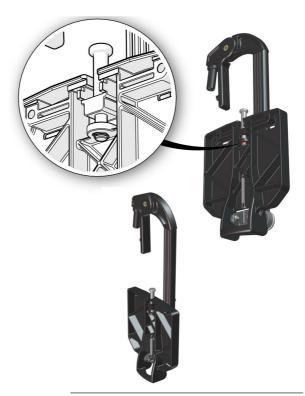
Make sure all old lock parts are removed.



Insert the footplate lock-bolt

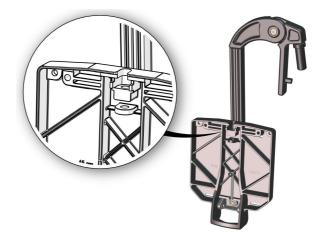


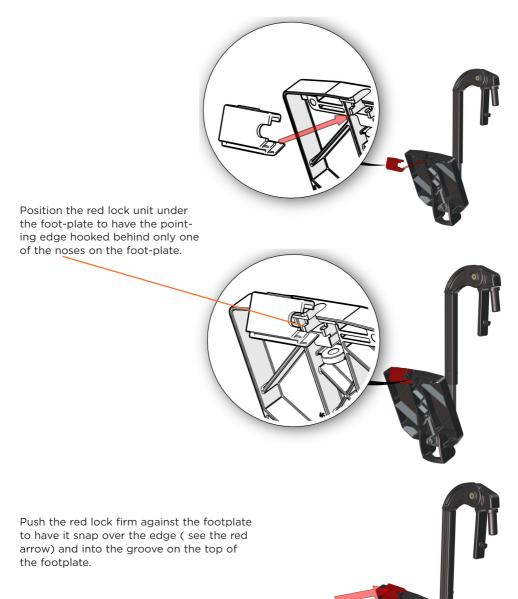
Model: Foot plate lock Language: English Version: 2015-01 Left footplate lock-bolt fixed and ready for use.



REPLACEMENT OF THE RIGHT PART OF THE FOOT-PLATE LOCK:

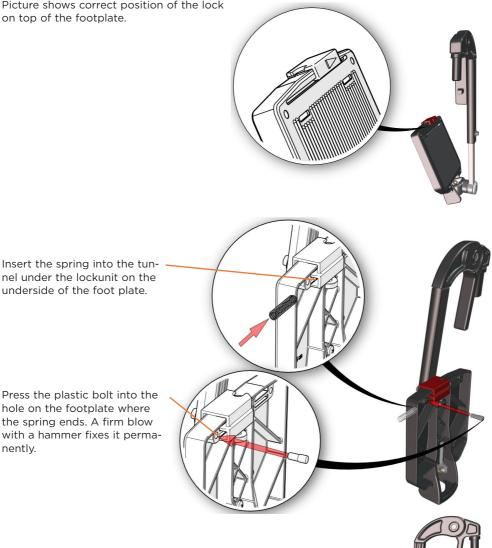
Make sure all old lock parts are removed.





This may require a firm blow. The lock-unit is flexible and become more flexibel by warming up - for instance with warm water. It will require less effort to have the lockunit snap over the edge when it is warm.

Model: Foot plate lock Language: English Version: 2015-01 Picture shows correct position of the lock on top of the footplate.



Pull the lock a couple of times to controle that it snaps back into lock position.



Model: Foot plate lock Language: English Version: 2015-01

nently.

The right side of the foot-plate lock is complete.



Mount the foot supports to the wheelchair you have and make sure the two sides of the foot-plate lock meets and locks.

The footplate lock connect the footplates and makes a stabil and firm platform for the feets of the user.



IN DIALOGUE WE CREATE SIMPLE SOLUTIONS AND ENABLE JOY OF LIFE

This product conforms to 93/42/EEC for medical products.

FEEL FREE TO CONTACT US:



Alu Rehab AS Bedriftsvegen 23 4353 Klepp Stasjon NORWAY

T: +47 51 78 62 20 post@My-Netti.com 2015-01 UK